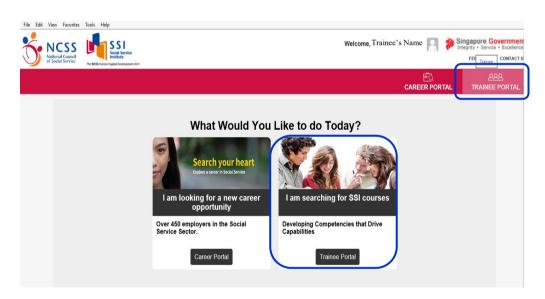


User Guide to download electronic-Certificate of Attendance/Achievement

1. Go to https://e-services.ncss.gov.sg and login via SingPass.

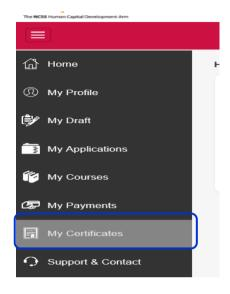


2. Select 'Trainee Portal'.

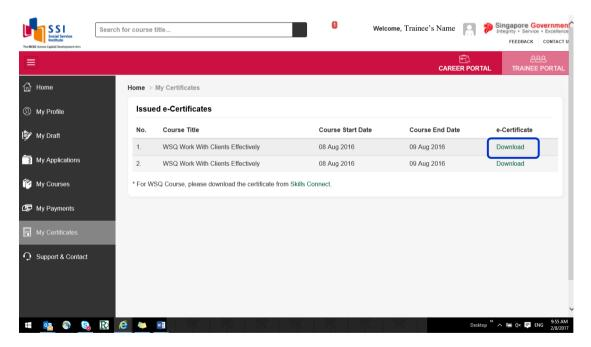




3. At the left side panel, click 'My Certificate'.



4. Click on 'Download' to view the certificate.





Example:



* If you would like to have a printed copy of your e-Cert, please contact SSI at socialserviceinstitute@ncss.gov.sg and the first print will be provided free of charge. Subsequent requests for reprints of your e-Cert will be charged at prevailing rates by SSI.